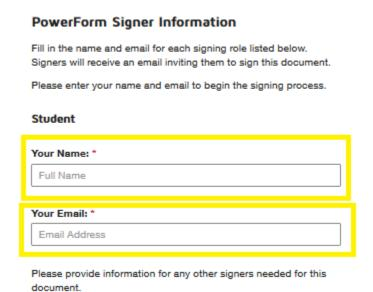
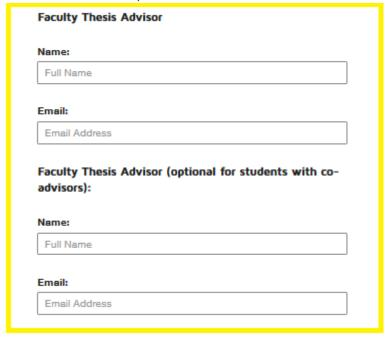
MS Thesis (Plan I) Course Plan Instructions

- 1. Go to the MS Plan I Course Plan form (https://bit.ly/2YmEASR)
- 2. Fill in your name and email.



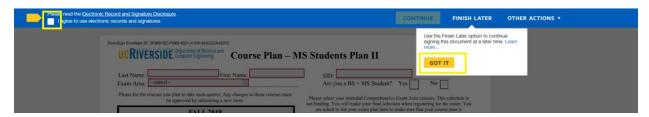
3. **Enter the name and email for your faculty advisor** in the role listed below. If you have a co-advisor, enter their name and email. If you do not have a co-advisor, leave this blank.



4. Click the blue begin signing button. *In order to avoid an error message, you may need to Allow Location Access.*



5. Follow the prompts to use your electronic signature and the DocuSign instructions.

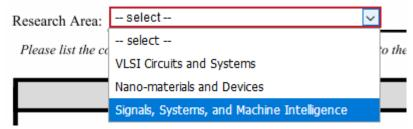


- 6. **Fill in your information and your planned courses for every term**. *Remember, you need to show at least 12 units for every term.*
 - a. Consult with your Faculty Thesis Advisor on your planned courses.


Your faculty advisor may want you to use one of the 7 sample course plans for your chosen theme from the "2020-21 MS Sample Course Plans" PDF as a starting point. If so, please use the chart below to correlate your chosen course plan with your MS research area:

MS Theme Course Plan	MS Research Area
Advanced Materials & Devices	Nano Materials and Devices (NMDC)
Communications and Signal Processing	Signals Systems & Machine Intelligence (SSMI)
Embedded Real-Time Systems	VLSI Circuits & Systems (VLSI)
Internet of Things	VLSI Circuits & Systems (VLSI)
Nanoscience and Nanotechnology	Nano Materials and Devices (NMDC)
Robotics and Computer Vision	Signals Systems & Machine Intelligence (SSMI)
Smart Grids and Power Systems	Signals Systems & Machine Intelligence (SSMI)

b. Select your **Research area** from the dropdown.



7. Follow the prompts to adopt your signature and sign. Optionally add any comments.



- 8. Click the **orange finish button**.
- 9. You'll receive an email copy once your course plan has been signed and approved.